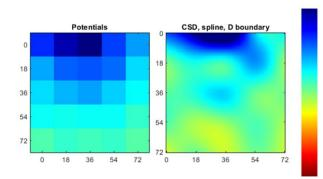
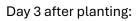



Day 2 after planting:







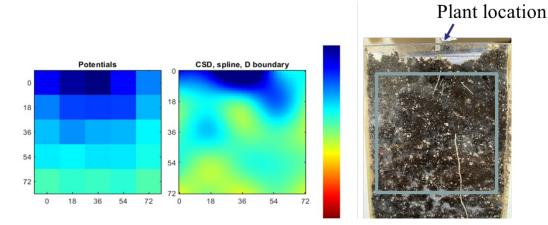


Figure 2: Progressive images of the root growth measured through electrochemical impedance measurement in the instrumented rhizotron. The blue color indicates the location of the roots in the images.

Day 1 after planting a germinated seedling in the instrumented Rhizotron